

For gate leaves up to 3 m

#### 650ARM2000ENC

12 V electromechanical covered screw gate operator with encoder. Maximum gate leaf 3 m

#### Features:

- residential use
- for gates leaves up to 3 m
- low voltage DC gate operator
- optical encoder technology
- covered screw gate operator
- adjustable mounting brackets

#### Pros:


- obstacle detection and crush prevention
- in accordance with EN 12445-12453 standards
- works even during power outage thanks to the
- optional backup battery
- fast operating speed
- soft start and soft stop
- intensive use, ideal for use on apartment buildings and public entrances
- bronze lead nut for strength and silent operation · electrical connections are easier thanks to the
- larger upper space
- quick and easy installation



Easy mounting Multi-position adjustable brackets allow greater flexibility during assembly even on non standard sized posts



Manual release with personal key Easy-to-operate manual release with key lock for the less skilled users



ARM2000ENC

230 V AC (50 - 60 Hz)

18 V DC

1,3 A

24 W

12 sec.

100 %

2600 N

-20° C ÷ +55° C

IP 44

The above represented installation does not include safety devices such as safety edges. Their addition depends upon the risk assessment made on any installation in accordance with EN 12445-12453 standards.



#### KARM2000BT

Complete double arm automation kit for gates up to 3 + 3 m, with two 650ARM2000ENC gate operators

#### Accessories included in the kit:







9000PTIC 750D747M 250RXDC1

300T-KEY aluminium + LED TSL





WARNING

900LAMP4





C-CRT



650ESV1-2 Electric lock (1 = left hand)opening -2 = right hand opening)

700BAP

leaves

# 750D747M

Electronic control unit for one or two 12 V gate operators with encoder, complete with transformer and enclosure

750SCB12

Battery charger (optional)

700BAP1 Gate stopper for light leaves

M-030000CC50 Multicore cable (2 x 2.5 sq.mm + 3 x 0.5 sq.mm)

700BAP2 Gate stopper wall/floor mount

700GS5 Weatherproof cable connector for 5-core 12 V cable



C-TARG Aluminium CE Mark Label, self adhesive

▲ Use only M-030000CC50 cable or equivalent

> See page 128 for assembly measurements and opening angle

**Technical features** 

Motor power supply

Power supply

Absorption

Duty cycle

Max. thrust

Absorbed power

Opening time 90°

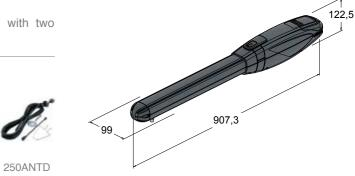
Operating temperature

Degree of protection

Motor thermal protection



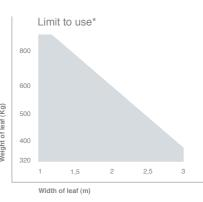




#### Accessories



Gate stopper for heavy



\*They refer to leaves with openings and not totally closed panels.



Solar power Thanks to the Photovoltaic (PV) Technology, every low voltage DC gate operator can be solar powered. Discover the advantages of the solar energy at page 124



Further accessories: Transmitters page 104 Photocells page 110 Flashing lights page 113

# GATE OPERATOR ARM 2000/F/FC

For gate leaves up to 3 m

#### 650ARM2000

230 V electromechanical covered screw gate operator. Maximum gate leaf 3 m

#### 650ARM2000F

230 V electromechanical covered screw gate operator with opening limit switch. Maximum gate leaf 3 m

#### 650ARM2000FC

230 V electromechanical covered screw gate operator with opening and closing limit switches. Maximum gate leaf 3 m

#### Features:

- residential use
- for gates leaves up to 3 m
- 230 V gate operator
- built-in capacitor
- · available with or without electro-mechanical
- limit switches
- covered screw gate operator
- adjustable mounting brackets

Pros:

- bronze lead nut for strength and silent operation • electrical connections are easier thanks to the
- larger upper space
- quick and easy installation
- manual release with key lock
- high torgue and power

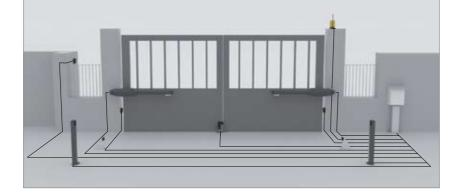






Adjustable limit switches Electro-mechanical limit switches allow gate position adjustment even when gate stoppers are not used





The above represented installation does not include safety devices such as safety edges. Their addition depends upon the risk assessment made on any installation in accordance with EN 12445-12453 standards.



### **KARM2000T**

Complete double arm automation kit for gates up to 3 + 3 m, with two 650ARM2000 gate operators

#### Accessories included in the kit:







9000PTIC

300T-KEY aluminium + LED TSL

250ANTD





250K-SLIMRP BRACKETS

750D750M

C-CRT

750D750M D complete with enclosure

## Electronic control unit for one or two 230 V gate operators with soft-stop and built-in 433,92 MHz radio receiver,

700BAP Gate stopper for heavy leaves



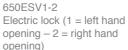
700BAP1

Gate stopper for light leaves

700GS3 Weatherproof cable connector for 3-core 230 V cable



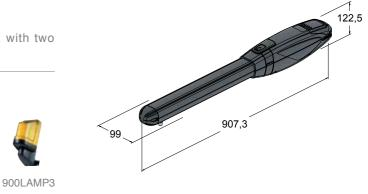
700BAP2 Gate stopper wall/floor mount



C-TARG Aluminium CE Mark Label, self adhesive

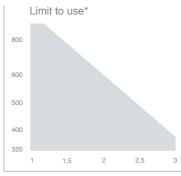
> See page 128 for assembly measurements and opening angle











Width of leaf (m)

\*They refer to leaves with openings and not totally closed panels.



Further accessories: Transmitters page 104 Photocells page 110 Flashing lights page 113